Pigtailed Polarization Controller - PolaRITE™ (PLC-002/M02)



This version of the PolaRITE™ manual polarization controller is conveniently pigtailed with or without connectors. It can be spliced to other components with minimal loss, and is ideal for controlling the polarization state of light in any single mode fiber optic system. It is available in a regular (PLC-002) or miniature (PLC-M02) size for maximum flexibility.

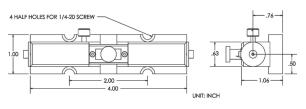
Specifications:

Intrinsic Insertion Loss	< 0.05 dB
Return Loss	> 65 dB
Operating Wavelength ¹	480 nm, 633 nm, 780 nm, 820 nm, 980 to 1310 nm, 1260 to 1650 nm
Extinction Ratio	> 40 dB
Operating Temperature	-40 to 85 °C
Storage Temperature	-40 to 85 °C
Dimensions	PLC - 002: 4.00" (L) x 1.00" (W) x 1.06" (H) PLC - M02: 3.00" (L) x 1.00" (W) x 1.09" (H)
Note:	

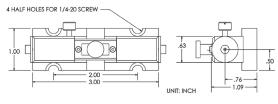
Values are referenced without connectors

 1260 to 1650nm and 980 to 1310 nm are the standard wavelength ranges for this product. Please contact General Photonics for information on other wavelength options.

Dimensions (in inches):

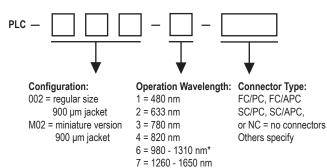








Ordering Information:



Features:

- Low Loss
- Low back reflection
- Compact
- Easy to connect
- Low cost
- Insensitive to wavelength variations

Applications:

- High speed telecommunication systems
- WDM systems
- CATV systems
- · Fiber laser
- Fiber sensor systems
- · PM fiber systems
- Antenna remoting systems

Related Products:

- Polarization Controllers (PLC-003/006, PLC-004/005)
- Components

Tech Info:

- What is Polarization?
- Polarization in Fiber Systems: Squeezing out More Bandwidth
- PolaRITE™ Polarization Controllers Application Note

INSTRUMENTS

MODULES

PASSIVE COMPONENTS

*This fiber can handle wavelengths up to 1650nm, but if it is coupled to SMF-28

fiber, the performance may not be quite as good as normal due to mode mismatch.

79

Notes:

ACTIVE POLARIZATION MODULES

Drop-in Polarization Controller - PolaRITE™ (PLC-003/006)

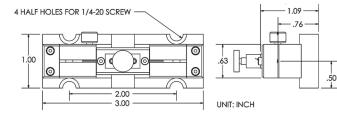


This is the in-line version of the PolaRITE™ polarization controller. It can be inserted into a fiber optic system to control the polarization state of light without having to disconnect any part of the system. It can be used by simply inserting a length of fiber into the slot located on top of the device. The miniature version can be inserted in even tighter spaces in a fiber optic module.

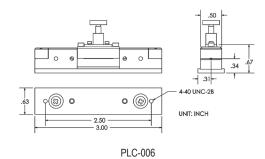
Specifications:

	Intrinsic Insertion Loss	< 0.05 dB
-	Return Loss	> 65 dB
	Operating Wavelength	480 nm, 633 nm, 780 nm, 820 nm, 980 nm, 1064 nm, 1260 to 1650 nm
	Extinction Ratio	> 40 dB
	Operating Temperature	-40 to 85 °C
	Storage Temperature	-40 to 85 °C
	Dimensions	PLC - 003: 3.00" (L) x 1.00" (W) x 1.09" (H) PLC - 006: 3.00" (L) x 0.63"(W) x 0.67" (H)

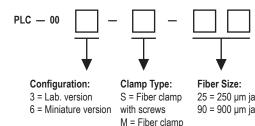
Dimensions (in inches):







Ordering Information:



with magnets

25 = 250 µm jacket 90 = 900 µm jacket

Features:

- Low Loss
- Low back reflection ٠
- Compact .
- Easy to connect
- Low cost
- Insensitive to wavelength variations
- · Works with fibers of any size

Applications:

- High speed telecommunication systems
- · WDM systems
- CATV systems ٠
- Fiber laser
- Fiber sensor systems
- · PM fiber systems
- Antenna remoting systems

Related Products:

- Polarization Controllers (PLC-002/M02, • PLC-004/005)
- Components

Tech Info:

- What is Polarization?
- Polarization in Fiber Systems: Squeezing out More Bandwidth
- PolaRITE[™] Polarization Controllers Application Note

Notes: PLC-006 has no 900 µm jacket option Magnet clamp available only for PLC-003 for 250µm fiber 900µm fiber version should be used with tight-buffered fiber.

APPLICATION GUIDE

80

Fully Connectorized Polarization Controller - PolaRITE™ (PLC-004/005)



This is a fully connectorized polarization controller that comes with either male (PLC-005) or female (PLC-004) connectors, thus eliminating the headaches of fiber pigtails. Customers can use the bulkhead connectors of their choice. Although the unit comes with FC type connectors, it can interface with ST and SC type connectors with industry standard FC/ST or FC/SC adapters. The device is especially suitable for interconnecting polarization maintaining (PM) fibers using standard connectors without having to align the birefringent axes of the PM fibers. Optional scales allow easy replication of earlier settings, a feature highly desirable in laboratories for repeating polarization adjustments.

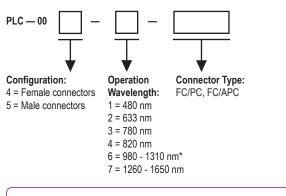
Specifications:

Insertion Loss	< 0.5 dB with connectors
Return Loss	 > 55 dB for APC connectors, > 45 dB for PC connectors
Operating Wavelength ¹	480 nm, 633 nm, 780 nm, 820 nm, 980 to 1310 nm, 1260 to 1650 nm
Extinction Ratio	> 40 dB
Operating Temperature	-40 to 85 °C
Storage Temperature	-40 to 85 °C
Dimensions	4.00" (L) x 1.00" (W) x 1.09" (H)
	·

Notes:

1. 1260 to 1650nm and 980 to 1310 nm are the standard wavelength ranges for this product. Please contact General Photonics for information on other wavelength options.

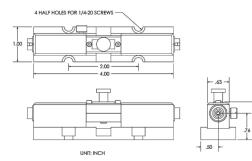
Ordering Information:



Notes

*This fiber can handle wavelengths up to 1650nm, but if it is coupled to SMF-28 fiber, the performance may not be quite as good as normal due to mode mismatch.

Dimensions (in inches):



Features:

- Low loss
- · Low back reflection
- Compact
- Easy to connect
- Low cost
- Insensitive to wavelength variations

Applications:

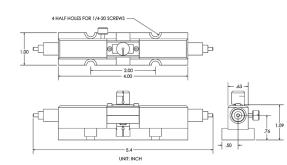
- · High speed telecommunicationsystems
- WDM systems
- CATV systems
- Fiber laser
- Fiber sensor systems
- PM fiber systems
- Antenna remoting systems

Related Products:

- Polarization Controller (PLC-003/006, PLC-002/M02)
- Components

Tech Info:

- What is Polarization?
- Polarization in Fiber Systems: Squeezing out More Bandwidth
- PolaRITE[™] Polarization Controllers Application Note



81